

# General Description:

90ft 'SATU' is a high performance luxury Sportfisher with outstanding superyacht qualities. She is a true head turner with undoubtedly the finest lines in her class.

Designed and conceived to access more remote International fishing grounds, SATU has a good cruising range and provides sumptious liveaboard qualities. Satu sleeps 6 guests in 3 stunning en-suite cabins. Maintained by a full time crew; no expense has been spared by her owner. SATU is offered for sale in exceptional condition.

Her owner has enjoyed fabulous game fishing in many remote locations inc Costa Rica, Panama and the Gulf of Mexico. SATU has also been known to turn heads off Ibizia, Spain!

In creating Satu; elite designers, engineers, big game anglers, and equipment manufacturers were brought together to create the first Sportfish superyacht. She was impecably built by Yachting Developments of New Zealand - a yard of fine repute who has won multiple awards.

SATU has an enviable flybridge deck which provides excellent visibility when fishing as well as comfortable lounging and dining space whilst relaxing time onboard.

Located in Palm Beach, Florida.



































Saloon






Saloon





























Guest Cabin

















Type: Motor Yacht Builder: Yachting Developments, New Zealand Location: Palm Beach, Florida **Year:** 2012 **Designer:** Ullberg Yacht Design & Engineering Interior: Robinson Marine Interiors, New Zealand

#### **DIMENSIONS & MAIN CHARECTERISTICS:**

| LOA:                 | 90.0ft / 27.43m           | Engines:           | 2 x MTU 16V-2000CR (2400bhp @ 2450rpm)        |  |
|----------------------|---------------------------|--------------------|---|--|
| LWL:                 | 82.1ft / 25.03m           | Max Speed:         | 33 knots                                      |  |
| Beam:                | 23.0ft / 7.01m            | Cruise Speed:      | 27 knots @ 2100rpm                            |  |
| Beam WL:             | 17.10ft / 5.21m           | Generators:        | 2 x Caterpillar C4.4 (58kw/67.5kva)           |  |
| Draft:               | 4.11ft / 1.51m            |                    |   |  |
| <b>Displacement:</b> | 164,000lbs / 74,374kg     | Guest cabins:      | 3 (sleeping 6)                                |  |
| Fuel:                | 3400 US gal / 12,870 ltrs | Crew cabins:       | 1 (2 crew)                                    |  |
| Water:               | 675 US gal / 2,555 Itrs   |                    |   |  |
| Lube Oil:            | 90 gal / 333 ltrs         | CONSTRUCTION:      | CONSTRUCTION:                                 |  |
| Gray Water:          | 220 gal / 814 ltrs        | Construction: Comp | Construction: Composite construction (Gurit). |  |
| Black Water:         | 150 gal / 555 ltrs        | Teak laid cockpit  | Teak laid cockpit                             |  |
|                      |                           |                    |   |  |

#### **Interior Accommodation:**

Satu's custom 'Superyacht' interior is very contemporary and guite unlike any other Sports fishers built to date. Specialist interior designers 'Robinson Marine Interiors' combined the best designer furnishings and bespoke furniture by Christian Liaigre.

Luxuriously appointed and finished to an exceptional standard, her understated styling runs throughout the whole yacht (including crew areas).

Such was the desired attention to detail by her creator that one single Japanese Ash tree was used to create a light and calm interior. The floors throughout the yacht are of dark Wenge hardwood.

In summary SATU'S living space is comfortably appointed and a relaxing environment in which to live and cruise in.

**Project Management:** Walker Projects

# **MY SATU**

# Specification

#### Saloon:

A wide and particularly spacious saloon which is entered through electronic doors from the cockpit. The perfect place in which to relax after a great days fishing or cruising.

- Colourful saloon rug
- Leather top desk and two chairs by Christian Liaigre
- Large 8 foot cream sofa and Leather arm chair by Christian Liaigre
- Hardwood Wenge floors (fully restored 2023)
- Electronic blinds to all saloon windows
- Crestron lighting and blind controls
- New 65" Television
- Kaleidoscope database (movies & music)
- DVD/Surround sound 5.1 by Naim
- Audio Request hard drive 7 zones
- Printer/fax/scanner/copier

# **Master Guest Cabin:**

- The especially large full beam master cabin is forward towards the bow.
- It has a walk round king size double bed and ample space in which to relax.
- Tempur king size mattress
- As with all of the cabins, cream carpets, white linen and silk tied wall linings create a warm / relaxed environment
- When building SATU, particular attention was given to the sound insulation of each cabin. This is very noticeable and an excellent feature of the yacht.
- · Clothes storage surrounding the cabin ideal for extensive trips onboard
- Large desk and stool makes for a useful office area.
- Designer leather armchair in a corner
- 42" Sony Bravia HDTV & DVD player
- · Electrical lift stows the television opposite the foot of the bed
- Surround sound speakers
- Electric controlled blinds on each Rondal deck hatch
- Lutron lighting controls
- Crestron control (iPad) for media & the Kaleidoscope database
- En-suite bathroom with full size bath tub made of Wenge hardwood
- Shower above the bath and glass screen
- Headhunter electric toilet
- Washbasin carved from solid Wenge hardwood

## Galley:

The galley is a sociable area which interacts well with the adjoining saloon. Opposite the galley is a Wenge dinette - ideal for casual dining etc. Adjoining the galley is a large walk-in pantry which houses the boats main fridges.

- · Brushed stainless steel counter top, work surface and plating up area
- SS double sink.
- Commercial quality kitchen appliances: Miele dishwasher, 36" Wolf electric oven, Diva induction hob, coffee maker, and Panasonic microwave
- Insinkerator waste disposal system
- Galley fridges by Heinen Hopman
- · Complete set of fine Wedgewood Bone China (plain white)
- Alessi stainless cutlery and serving pieces
- Excellent additional storage for longer term fishing/cruising plans
- Green Star juicer
- Cuisinart food processor

# VIP Guest Cabin:

- · Large double berth cabin with walk round Queen sized bed
- TempurPedic mattress
- Desk and Christian Liaigre bench
- 32" HDTV LCD 1.5î thick Hitachi
- 5 x speakers
- Crestron control (iPad) of media & the Kaleidoscope database
- Electric controlled blinds on Rondal deck hatch
- Lutron light controls
- · Large en-suite bathroom with Walk-in wetroom shower
- Headhunter electric toilet
- Wenge hardwood washbasin



# Specification

# Twin Guest Cabin:

- Spacious bunk cabin the top bed being a fold down Pullman berth (currently converted to store fishing rods)
- TempurPedic mattresses
- Japanese ash interior
- Cream carpets and leather head lining
- 32" HDTV LCD 1.5î thick Hitachi
- Crestron control (iPad) of media & the Kaleidoscope database
- Two speakers
- Rondal overhead hatch with electric blinds
- Lutron light controls
- Large en-suite bathroom with Walk-in wetroom shower
- Headhunter electric toilet
- Wenge hardwood washbasin
- Additional door in this bathroom creates a guest day head

# **Pump Room:**

- Aft of the crew cabin and utility room, is a sound proofed engineers control room which adjoins the engine room.
- Separated fore & aft by two watertight bulkhead doors
- The pump room houses the following:
- A30 Van Cappellen fire rated
- 30 Db sound deadening by Van Cappellen
- Electricity supply cabinets for DC / AC
- 2 x Shore power converters by ASEA
- Chiller units for ASEA converters
- Electrical load control PLC
- Generator control panels
- MTU Engines Blue Line monitoring computer
- Northstar AGM House batteries
- Mastervolt Inverters
- Heinen & Hopman refrigeration chillers
- 3 x independent Heinen & Hopman AC compressors (48,000 BTU each)
- 2 x Watermakers supplying 50 gal per hour

# **Tuna Tower:**

- Bausch American Tower
- Unrivalled visibility
- 2nd helm position giving unrivalled 360 vision
- All major necessary ships controls at station

# Cockpit:

- New teak decking (2020).
- Watertight enabling SATU to be quickly backed down
- An articulating International fighting chair provides rod tip clearance whilst the transom door is large enough to bring in a "grander"!
- Additional features include: 2 x live wells, tuna tubes, fish boxes with ice chipper feed, 3 x outriggers, tackle and gear storage.
- Eskimo saltwater ice flaker
- Outside 'galley' with sink, slide out cooking station, 120v charbroiler/BBQ and induction hob.
- Beautiful Teak coverboards surround
- 2 x aft Rondal warping capstans
- 6 x Bayliss Rod holders
- Mezzanine seating which extend out into sunbeds
- Full mesh cockpit sunshade
- Tuna tower
- Aft swim ladder at transom gate

## Lazzarette:

- Rondal water tight deck access hatch
- Access to Jastrom steering system, Eskimo ice flaker, Barracuda saltwater pump & Clark dive compressor
- Extreme CCTV cameras
- Bilge pump pick up

# **MY SATU**

# Specification

# **Flybridge:**

A particularly spacious upper deck with good facilities for all. A full size overhead flybridge hardtop provides shade. Dine al fresco at the teak table, read a book, or relax in the sun forward.

Ships systems viewed from the 3 x 19" Hatteland monitor screens include:

- MTU Blue line monitoring system .
- Furuno Navnet plotter
- Furuno ARPA Radar
- AIS
- Extreme CCTV cameras (engine room, aft deck, pump room, all major bilge areas, forward looking and more)
- Seatel VSAT & Seatel TVRO available through (ref 2 x domes) a registered provider (i.e. satellite phone, internet, satellite TV)
- Icom M-604 VHF
- New Furuno fishfinder (2022)
- SAM GPS
- Adaptive Auto Pilot
- Carlisle Finch searchlight
- Rondal windlass controls
- Bow thruster controls
- 2 x Kahlenberg horns
- 3 x Pompanette International high chairs at the helm
- Flybridge bar with sink, Hoshizaki ice maker and fridge .
- Large dinette around teak dining table and leather seating
- Forward bench seating x 6 pers
- Liferaft 8 man offshore Winslow
- Ditch safety bag .
- Stereo Speakers
- 2 x teaser reels by Miya Epoch mounted on flybridge

## **Crew Cabin:**

- Located below guest accommodation deck
- Twin berth cabin with oversized single mattresses
- Japanese ash interior
- Cream carpets and leather head lining
- En-suite bathroom with shower, washbasin and storage

## **Utility Room:**

- Located opposite the crew cabin
- Commercial Miele washing machine
- Commercial Miele dryer
- Tvco fire hose reel
- Tyco fire control panel
- Storage cupboards for linen, cleaning etc.

# **Engine Room:**

Satu's engine room is a work of art - particular attention was given to the yachts engineering systems.

- Excellent MTU service history since launch (available by request)
- Access from the Pump room forward or from the cockpit via a large hydraulic hatch. When open this hatch provides excellent natural ventilation, day light and convenient access
  - 2 x MTU 16V-2000CR (2400bhp @ 2450rpm). ZF Gearboxes Engines:
- Max Speed: 33 knots
  - Cruise Speed: 27 knots @ 2100rpm 2257 hrs (October 2023)
- Engine hours:
- Fuel consumption figures available by request
- Generators: 2 x Caterpillar C4.4 (58kw/67.5kva each) Port 3160 / Stbd 3263 (Feb2023)
- Extensive sound deadening engineering by Van Capellen (-30db)
- Sight & electronic gauges all tanks
- Alfa Laval fuel spinner
- UV light Bug killer for each tank
- Engine room heat exchangers by Heinen & Hopman
- Engine room demisters by Delta T
- Stainless steel fire dampers by Heinen & Hopman



Specification

# Ground Tackle & Thruster:

Satus anchor is superbly hidden below deck. A Rondal fold-out deployment arm hydraulically lifts in and out of a bow locker (thus preserving Satu's superb aesthetics).

- Anchor chain 328 feet / 100 metres (marked every 10 metres) •
- CQR Anchor .
- Anchor wash-down .
- Lewmar 400SVATH "retractable" Bow thruster
- Fender & line storage .
- Freshwater wash-down (from anchor locker)

# **Flybridge:**

- 17ft / 5.2 metre Dragonfly Classic 'flats boat'
  Powered by Yamaha Four stroke 90hp
- Cquip Carbon foredeck crane to launch the Dragonfly Classic tender

# **MY SATU**